


Overview catalogue

Electric and cordless Power Tools

2020



The right innovation for every industry

Professional sheet metal fabricators in many industries around the world rely on user-friendly power and battery tools by TRUMPF. Our products, "made in Switzerland," are of high quality and latest technology. As the world's leading manufacturer of manufacturing technology, TRUMPF stands for innovation on the highest level. Take advantage now from our cross-industry application knowhow in the field of power tools.

Electric- and cordless tools





Steel and metal construction

Achieve true-to-size and visually appealing results in steel and metal construction: With TRUMPF deburrers and bevellers, you can prepare components with clean visible edges.

Roof and building envelope

Reduce physical strain when working on the roof and on the facade with ergonomic, optimally balanced tools. With TRUMPF nibblers, slitting shears, shears, and the panel cutter, you can cut easily and accurately.

Container and machinery construction

Water tightness is a basic prerequisite in the construction of tanks or containers. With the TRUMPF bevellers, you get safe, high-quality seams without reworking saving you a lot of time and money.

Heating / ventilation / air conditioning

In the field of heating, air conditioning and ventilation, you can work quickly, precisely, and with consistently high quality even in inaccessible places. TRUMPF shears, slitting shears, seam lockers, and power fasteners can be used without the requirement of hot works permits.

Auto / Aerospace / Sports

Carbon fiber offers a stronger, lighter alternative to metal. The use of fiber composites will increase significantly in the coming years. TRUMPF's FCN 250 nibbler is ideal for cutting CFK, GFK, and AFK safely, and without delamination or fraying of the material.

Tank removal / demolition / disassembly

TRUMPF has developed its demolition nibbler specially for continuous use in dismantling and disassembly works. This allows you to safely and reliably separate sheet metal thicknesses up to 10 mm – without emissions and flying sparks.

Processes and product groups

PROCESSES	CUTTING	FASTENING	BEVELLING	DRILLING /	SPECIAL
				SCREWING	MACHINES
Product groups	C	F	TKA	DD	FCN
	Slitting shears	Seam lockers	Deburrers	Drill driver	Fiber composite nibbler
	TruTool C 6-7	TruTool F 12	TruTool TKA 14	TruTool DD 16	TruTool FCN 17
	S	TF	TKF	HD	TSC
	Shears	Power fastener	Bevellers	Hammer drill	Slat cleaner
	TruTool S 8	TruTool TF 13	TruTool TKF 15	TruTool HD 16	TruTool TSC 17
	N			D	
	Nibblers			Impact driver	
	TruTool N 9			TruTool ID 16	
	PN				
	Profile nibblers				
	TruTool PN/N 10				
	Panel cutter				
	TruTool TPC 11				

Product groups and applications

Chamfering Image	PR	ODUCT GROUPS	с	s	N	PN	ТРС	F	TF	ТКА	TKF	DD HD ID	FCN	тѕс
Cutting there composite materials Image: Secure flagges Cutting there composite material Image: Secure flagges Interior cutouts Image: Secure flagges Deburne edges Image: Secure flagges Prepare edges for plainting / galvanizing Image: Secure flagges Prepare edges for plainting / galvanizing Image: Secure flagges Cut manholes Image: Secure flagges Image: Secure flagges Cut source splays, doubled Image: Secure flagges Image: Secure flagges Veld seam preparation Image: Secure flagges Image: Secure flagges Drilling in steel Image: Secure flagges Image: Secure flagges Drilling in steel Image: Secure flagges Image: Secure flagges Cut trapecidal sheet metal Image: Secure flagges Image: Secure flagges Cut trapecidal sheet metal Image: Secure flagges Imagee: Secure flagges	7	Chamfering												
Cutting infer composite material Image: Secure flagges Image: Secure flagges Interior cutouts Image: Secure flagges Image: Secure flagges Debure edges Image: Secure flagges Image: Secure flagges Prepare edges for planting / galvanizing Image: Secure flagges Image: Secure flagges Cut manboles Image: Secure flagges Image: Secure flagges Image: Secure flagges Cut sandwich panels, including Image: Secure flagges Image: Secure flagges Image: Secure flagges Veid searm preparation Image: Secure flagges Image: Secure flagges Image: Secure flagges Image: Secure flagges Printing in steel Image: Secure flagges Diffiling in steel Image: Secure flagges Image:	ō	Slat cleaning					<u> </u>							
Cutting infer composite material Image: Secure flagges Image: Secure flagges Interior cutouts Image: Secure flagges Image: Secure flagges Debure edges Image: Secure flagges Image: Secure flagges Prepare edges for planting / galvanizing Image: Secure flagges Image: Secure flagges Cut manboles Image: Secure flagges Image: Secure flagges Image: Secure flagges Cut sandwich panels, including Image: Secure flagges Image: Secure flagges Image: Secure flagges Veid searm preparation Image: Secure flagges Image: Secure flagges Image: Secure flagges Image: Secure flagges Printing in steel Image: Secure flagges Diffiling in steel Image: Secure flagges Image:	AT	Make notches												
Cutting infer composite material Image: Secure flagges Image: Secure flagges Interior cutouts Image: Secure flagges Image: Secure flagges Debure edges Image: Secure flagges Image: Secure flagges Prepare edges for planting / galvanizing Image: Secure flagges Image: Secure flagges Cut manboles Image: Secure flagges Image: Secure flagges Image: Secure flagges Cut sandwich panels, including Image: Secure flagges Image: Secure flagges Image: Secure flagges Veid searm preparation Image: Secure flagges Image: Secure flagges Image: Secure flagges Image: Secure flagges Printing in steel Image: Secure flagges Diffiling in steel Image: Secure flagges Image:	E	Process containers and tanks					<u> </u>		<u> </u>					
Cutting infer composite material Image: Secure flagges Image: Secure flagges Interior cutouts Image: Secure flagges Image: Secure flagges Debure edges Image: Secure flagges Image: Secure flagges Prepare edges for planting / galvanizing Image: Secure flagges Image: Secure flagges Cut manboles Image: Secure flagges Image: Secure flagges Image: Secure flagges Cut sandwich panels, including Image: Secure flagges Image: Secure flagges Image: Secure flagges Veid searm preparation Image: Secure flagges Image: Secure flagges Image: Secure flagges Image: Secure flagges Printing in steel Image: Secure flagges Diffiling in steel Image: Secure flagges Image:	РР	Trimming												
C-L-U profile cutting Image: Construction Image: Constructio	4	Cutting fiber composite materials					<u> </u>							
Cut flat sheet metal Image: Secure flanges Interior cutouts Image: Secure flanges Close dutts Image: Secure flanges Propare edges for painting / galvanizing Image: Secure flanges Propare edges for painting / galvanizing Image: Secure flanges Propare edges for painting / galvanizing Image: Secure flanges Propare edges for painting / galvanizing Image: Secure flanges Process plastic materials Image: Secure flanges Cut manbeles Image: Secure flanges Cut manbeles Image: Secure flanges Cut sover splays, doubled Image: Secure flange Screwing & drilling Image: Secure flange Weld seam preparation Image: Secure flange Cut trapezoidal sheet metal Image: Secure flange Point edge milling Image: Secure flange Joining parts Image: Secure flange Cut trapezoidal sheet metal Image: Secure flange Image: Secure flange Image: Secure flange Image: Secure flange end standing secure Image: Secure flange Image: Secure flange end standing secure Image: Secure flange Image: Secure flange endition flang Image: Secure flange														
Secure flanges		Make coils cuts												
interior cutouts image: second se		Cut flat sheet metal												
Close ducts Image: Close duc		Secure flanges			——									
Cut ducts •		Interior cutouts												
Deburr edges Image: Construction of the second		Close ducts												
Prepare edges for painting / galvanizing Image: Cut materials Image: Cut mate		Cut ducts												
Process plastic materials Image: Cut matholes Cut manholes Image: Cut matholes Cut andwich panels, including windows / doors / interior cutouts Image: Cut matholes Close fan housings Image: Cut matholes Cut sover splays, doubled Image: Cut matholes Screwing & drilling Image: Cut matholes Weld seam preparation Image: Cut matholes Create visible edges Image: Cut matholes Drilling in steel Image: Cut matholes Front edge milling Image: Cut matholes Joining parts Image: Cut matholes Cut trapezoidal sheet metal Image: Cut matholes Cut corrugated sheet metal Image: Cut matholes Cut and mathing seams Image: Cut matholes Mathole construction Image: Cut matholes Roof and building envelope Image: Cut matholes Automotive plants Image: Cut matholes Heating / ventilation / air conditioning Image: Cut matholes Mathine construction <td< td=""><td></td><td>Deburr edges</td><td></td><td></td><td> </td><td></td><td> </td><td></td><td></td><td></td><td></td><td></td><td> </td><td></td></td<>		Deburr edges												
Cut manholes • <t< td=""><td></td><td>Prepare edges for painting / galvanizing</td><td></td><td></td><td></td><td></td><td></td><td></td><td></td><td></td><td></td><td></td><td></td><td></td></t<>		Prepare edges for painting / galvanizing												
Cut manholes • <t< td=""><td></td><td></td><td></td><td></td><td></td><td></td><td></td><td></td><td></td><td> </td><td></td><td></td><td></td><td></td></t<>														
windows / doors / interior cutouts										I				
Close fan housings		Cut sandwich panels, including												
Cuts over splays, doubled sheet metals and weld seams •		windows / doors / interior cutouts												
sheet metals and weld seams Screwing & drilling Weld seam preparation Create visible edges Drilling in steel Front edge milling Joining parts Cut trapezoidal sheet metal Cut corrugated sheet metal Cut spiral ducts Close angle and standing seams Container and machinery construction Roof and building envelope Automotive plants Heating / ventilation / air conditioning Acrospace Machine construction Steel and metal construction Acrospace Machine construction Acrospace Machine construction Acrospace Machine construction Machine construction		Close fan housings												
Screwing & drilling														
Weld seam preparation Image: Construction Image: Constructio														
Create visible edges														
Drilling in steel Image: Construction in the image: Cons														
Front edge milling														
Joining parts														
Cut trapezoidal sheet metal Image: Cut corrugated sheet metal Image: Cut c		Front edge milling												
Cut corrugated sheet metal Image: Cut spiral ducts														
Cut spiral ducts Image: Cut spiral ducts		Cut trapezoidal sheet metal												
Close angle and standing seams Image: Close angle and standing seams Image: Close angle and standing seams Container and machinery construction Image: Close angle and standing seams Image: Close angle and standing seams Image: Close angle and standing seams Roof and building envelope Image: Close angle and standing seams Acof and building envelope Image: Close angle and standing seams Image: Close angle and standing seams Image: Close angle angl		Cut corrugated sheet metal												
Container and machinery construction Image: Container and machinery construction Image: Container and machinery construction Roof and building envelope Image: Container and machinery construction Image: Container and machinery container and machinery container and mach		Cut spiral ducts												
Roof and building envelope Image: Sector of the sector		Close angle and standing seams												
Heating / ventilation / air conditioning Image: Conditioning <td< td=""><td></td><td>Container and machinery construction</td><td></td><td> </td><td></td><td></td><td> </td><td> </td><td> </td><td></td><td></td><td></td><td></td><td></td></td<>		Container and machinery construction												
Heating / ventilation / air conditioning Image: Conditing Image: Conditioning Im		Roof and building envelope												
Heating / ventilation / air conditioning Image: Construction in the second	H	Automotive plants												
Aerospace Image: Construction														
Steel and metal construction Image: Cons														
Sport industrie Image: Sport industr		Machine construction												
Sport industrie Image: Sport industr		Steel and metal construction												
Tank removal / demolition / disassembly														





Technical data

Slitting shears TruTool			60 / * h chip clipper		C 250 ** with chip clipper	
	_	Cutter straight	Cutter CR	Cutter straigt	Cutter CR	Cutter SC
		1–1.6 mm	0.5–1.2 mm	1.5–2.5 mm	0.5–1.5 mm	
Max. sheet thickness						
Steel 400 N/mm²	mm	1.6		2.5		
Steel 600 N/mm²	mm		1.2		1.5	
Aluminium 250 N/mm²	mm	2		3		
Spiral ducts 400 steel N/mm ²	mm		4 x 0.6			4 x 0.9 / 6 x 0.6
Spiral ducts 600 steel N/mm ²	mm					4 x 0.6
Working speed	m/min	6-10	6-10	3–10	3–10	3-10
Min. start hole diameter	mm	15	15	22	20	18
Smallest radius	mm	90	160	150	120	150
Rated input power	W	350	350	550	550	550
Weight without cable	kg	1.4	1.4	2	2	2

* More cutters available: Cutter straight up to 1 mm. Curve cutter up to 1 mm ** More cutters available: Cutter straight 0.5–1.5 mm. Curve cutter up to 1.5 mm





Battery



TruTool C 160 battery 10.8 V





TruTool C 160 battery 10.8 V with chip clipper



TruTool C 200 battery 18 V

Technical data

Slitting shears TruTool		chip c	160 * with lipper tery 10.8 V	Li-	C 200 ** Ion battery 1	8 V		C 250 ** /ith chip clipp lon battery 1	
	_	Cutter straight	Cutter CR	Cutter straight	Cutter CR	Cutter SC	Cutter straight	Cutter CR	Cutter SC
Max. sheet thickness									
Steel 400 N/mm ²	mm	1.6		1.5 – 2			2.5		
Steel 600 N/mm ²	mm		1.2		1.5			1.5	
Aluminium 250 N/mm ²	mm	2		3			3		
Spiral ducts 400 steel N/mm ²	mm		4 x 0.6			4 x 0.9 / 6 x 0.6			4 x 0.9 / 6 x 0.6
Spiral ducts 600 steel N/mm ²	mm					4 x 0.6			4 x 0.6
Working speed	m/min	5 – 9	5 – 9	3-12	3 –10	3 – 12	3 – 10	3 – 10	3 – 10
Min. start hole diameter	mm	15	15	20	18	8	22	20	18
Smallest radius	mm	90	160	150	120	150	150	120	150
Voltage	V	10.8	10.8	18	18	18	18	18	18
Weight (with 2 Ah)	kg	1.4	1.4	2.3	2.3	2.3	2.3	2.3	2.3
Weight (with 4 Ah)	kg	1.6	1.6	2.6	2.6	2.6	2.6	2.6	2.6

* More cutters available: Cutter straight up to 1 mm. Curve cutter up to 1 mm

** More cutters available: Cutter straight 0.5–1.5 mm. Curve cutter up to 1.5 mm







TruTool S 160





TruTool S 250





TruTool S 250 battery 18 V

Battery

Technical data	S 160 S 250 S 350 S 450 S 160 S 250 Li-lon Li-lon Li-lon Li-lon Li-lon Li-lon						
Shears TruTool		S 160	S 250	S 350	S 450		
Max. sheet thickness							
Steel 400 N/mm ²	mm	1.6	2.5	3.5	4.5	1.6	2.5
Steel 600 N/mm ²	mm	1.2	2	3	3.5	1.2	2
Steel 800 N/mm ²	mm	1	1.5	2	2.5		1.5
Aluminium 250 N/mm ²	mm	2	3	4	5	2	3
Spiral ducts steel 400 N/mm ²	mm						
Working speed	m / min	8 –12	4 -7	4-6	4-6	5–9	4 – 7
Min. start hole diameter	mm	27	28	50	75	27	28
Smallest radius	mm	15	20	R 30 / L 16	R 35 / L 25	15	20
Minimal tube diameter	mm						
Throat depths	mm						
Rated input power	W	350	550	1400	1400		
Voltage	V					10.8	18
Weight without cable	kg	1.6	2.2	5.6	6.2		
Weight (with 2 Ah)	kg					1.6	2.5
Weight (with 4 Ah)	kg					1.8	2.8







TruTool N 350



TruTool N 700







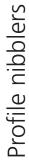
TruTool N 160 battery 10 V

6
U/min
stop

TruTool N 1000

4

Technical data									
Nibbler		N 160	N 200	N 350	N 500	N 700	N ²	1000	N 200
TruTool							1 st gear	2 nd gear	Li-Ion- battery 18 V
Max. sheet thickness									
Steel 400 N/mm ²	mm	1.6	2	3.5	5	7	10	8	2
Steel 600 N/mm ²	mm	1	1.5	2.3	3.2	5	7	5	1.5
Steel 800 N/mm ²	mm	0.7	1	1.8	2.5	3.5	5	4	1
Aluminium 250 N/mm ²	mm	2	2.5	3.5	7	10	12	10	2.5
Working speed	m/min	2.4	1.7	1.4	1.5	1.3	1	1.6	1.3
Min. start hole diameter	mm	22	17	30	41	50	75	75	17
Smallest radius	mm	24	4	7	90	140	300	300	4
Rated input power	W	350	550	1400	1400	1600	2600	2600	
Voltage	V	10.8 V							18
Weight without cable	kg	1.5	1.8	3.7	4	8.3	14.7	14.7	







TruTool PN 200



TruTool PN 201

	BL Motor Quick & Easy	Contraction of the second seco
TruTool PN 200 battery 18 V		
	18 18 18	6
	BL Motor	
Ð	Quick & Easy	stop

TruTool PN 201 battery 18 V

Battery

Technical data				PN 200 PN 201 Li-lon battery 18 V 18 V 18 V 2 2 1.5 1.5 1 1 3 3			
Profile nibblers TruTool		PN 200	PN 201	Li-Ion battery	Li-lon battery		
Max. sheet thickness							
Steel 400 N/mm ²	mm	2	2	2	2		
Steel 600 N/mm ²	mm	1.5	1.5	1.5	1.5		
Steel 800 N/mm ²	mm	1	1	1	1		
Aluminium 250 N/mm²	mm	3	3	3	3		
Working speed	m/min	2.1	2.2	1.6	1.6		
Min. start hole diameter	mm	24	24	24	24		
Smallest radius	mm	50	50	50	50		
Rated input power	W	550	550				
Voltage	V			18	18		
Weight without cable	kg	1.8	2				
Weight (with 2 Ah)	kg			2	2.2		
Weight (with 4 Ah)	kg			2.3	2.5		

- Perfect cutting results on any panel surface
- Ergonomically optimal weight-distribution
- Immediately ready to work, no extensive adjustment required
- Perfect for interior cutouts and notches
- Exact cut lines through cutting marks on the cutter table
- Can be used with guide rails



Technical data								
Panel Cutter		TPC 165	TPC 165					
TruTool								
Max. panel thickness	mm	165						
Single sheet thickness for steel 400 N / mm ²	mm	0.9						
Isolation material		Polyurethane, polyisocyanurate foam (PUR / PIR)						
Smallest possible opening created by piercing	mm	340 x 340						
Working speed	m/min	4						
Rated input power	W	1400						
Cutting width	mm	4						
Weight without cable	kg	9.6						



- Closing Pittsburgh seam and automatic adjustement to sheet thickness (except TruTool F 125)
- Cost-effective seam closure at the installation site
- Constant seaming result on straight and curved channels

TruTool F 301 battery 18 V

- Quick, consistently tight seam closure
- Reduced-noise, vibration-free closing

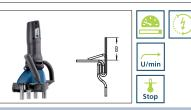
Electric



TruTool F 300



TruTool F 301



TruTool F 300 with 1400-W-motor



TruTool F 125



Technical data				motor battery 18 V battery 18 V 0.75 0.45 0.75 0.45 1.25 1 1.25 1.25 1.25 1 1.25 1 9-11 40 1 9-11 9-11 1 11-13 11-13 8-11 6.5-10.5 4-7 5-6 4-7 150 150 150 300 300			
Seam lockers TruTool		F 300	with 1400 W	F 301	F 125 *	Li-lon	Li-Ion
Max. sheet thickness							
Steel 400 N/mm² (min.)	mm	0.75	0.75	0.45		0.75	0.45
Steel 400 N/mm ² (max.)	mm	1.25	1.25	1	1.25	1.25	1
Steel 600 N/mm ² (max.)	mm						
Edge length (H)	mm				40		
Flange height (B):							
For sheet thickness 0.75-1	mm	9-11	9-11			9-11	
For sheet thickness >1-1.25	mm	11-13	11-13			11-13	
For sheet thickness 0.45-1	mm			8-11			8-11
For sheet thickness 0.6-1	mm						
For sheet thickness >1-1.4	mm						
Clearance (C)	mm						
Working speed	m / min	4-7	6.5-10.5	4-7	5-6	4-7	4-7
Smallest inner radius (preformed)	mm	150	150	150		150	150
Smallest outer radius	mm	300	300	300		300	300
Rated input power	W	550	1400	550	550		
Voltage	V					18	18
Weight without cable	kg	5.4	6.5	5.2	2.8		
Weight (with 2 Ah)	kg					5.8	5.5
Weight (with 4 Ah)	kg					6.0	5.9

* Max. seam thickness: 5 mm

- For strong, regid, and corrosion-resistant joints in one operation
- Replaces fasteners such as rivets and screwsUnbeatably fast process
- Joining of different materials, as well as coated and uncoated workpieces
- Minimal setup time





Battery



Technical data								
Power fasteners TruTool		TF 350	TF 350 Li-lon battery 18 V					
Max. sheet thickness								
Steel 400 N/mm ²	mm	3.5	3.5					
Steel 600 N/mm ²	mm	2.5	2.5					
Aluminium 250 N/mm ²	mm	4	4					
Minimum sheet thickness	mm	0.8	0.8					
Maximum locking power	kN	25	25					
Max. stroke power	1/s	2	2					
Edge distance minimum	mm	8	8					
Edge distance maximum	mm	58	58					
Straight flange height maximum	mm	36	36					
Rated input power	W	1400						
Voltage	V		18					
Weight without cable	kg	8.3						
Weight (with 2 Ah)	kg		7.8					
Weight (with 4 Ah)	kg		8.1					





Technical data								
Deburrer TruTool		TKA 500			TKA 1500			
	30°	45°	60°	30°	45°	60°		
Bevel angles								
Steel 400 N/mm ²	mm	5	5	5	15*	15	15*	
Steel 600 N/mm ²	mm	2.5	2.5	2.5	12*	12	12*	
Steel 800 N/mm ²	mm	1.5	1.5	1.5	10*	10*	10*	
Aluminium 250 N/mm ²	mm	7.5	9.0	10.0	15*	15*	15*	
Min. sheet thickness with blade wheel	mm	0.7	0.7	0.7	3	3	3	
Smallest inner radius	mm	16	12	12	55	55	55	
Working speed	m/min	3-4	3-4	3-4	1-1.5	1-1.5	1-1.5	
Rated input power	W	1400	1400	1400	2000	2000	2000	
Weight without cable	kg	3.5	3.5	3.5	22	22	22	

* Multiple passes maybe required

Emission- and oxide-free edges for heavy-duty weld joints Welding seam preparation in a single step, no reworking required

- High working speed
- Various angle adjustments
- Tool-free change of cutting tools

Electric



TruTool TKF 700

Technical data









TruTool TKF 1100/1101

TruTool TKF 1500

Bevellers TruTool		TKF 700 TKF 1100 / TKF 1101		TKF 1500		TKF 1500 with 2 speed					
Bevel angles		37	0° ′.5° 5°	37	0° .5° 5°	20°- *20°-	-45° -55°	20° *20°-	-45° -55°	20° *20°	–45° –55°
								1 st	gear	2 nd	gear
Max. bevel length											
Max. bevel height											
Steel 400 N/mm ²	mm	7	4,9	11	9,5	15	10,6	15	10,6	15	10,6
Steel 600 N/mm ²	mm	5.7	4,0	9	7,8	9	7,8	11	7,8	9	6,4
Steel 800 N/mm²	mm	4	2,8	6	5,2	6	6,4	9	6,4	6	4,2
Sheet thickness	mm	1-	-20	3-	-25	4-	160	4-	160	4-	160
Smallest inner radius	mm	Z	10	4	0	5	55	5	55	1	55
Working speed	m/min	1	.5		2		2	1.	.25		2
Rated input power	W	14	100	16	00	20	000	20	000	20	000
Weight without cable	kg	5	.4	1	0	16	5.5	19	9.5	1	9.5

Bevel length (Is) for all bevel angles. Bevel height (hs) für 45° *

** Bevel angles with special stripper



Cordless tool



Technical data

Drill driver / Hammer drill / Impact driver TruTool		DD 1010 Li-Ion battery 10.8 V	DD 1813 Li-Ion battery 18 V	HD 1813 Li-Ion battery 18 V	ID 1861 Li-Ion battery 18 V
Gears		2	2	2	
Chuck					hexagon socket 1/4"
Quick-action drill chuck	mm	10	13	13	
Max. drill performance Ø steel	mm	8	13	13	
Max. drill performance Ø wood	mm	20	32	32	
Max. drill performance Ø masonry	mm			13	
Max. screw-Ø	mm				M 18
Torque settings		17 + drilling	15 + drilling	21 + drilling + screwing	3
Max. torque (soft / hard)	Nm	15/30	25 / 56.5	25 / 56.5	
Torque (1 st / 2 nd / 3 rd level)	Nm				50 / 90 / 155
Idle speed (1 st / 2 nd gear)	1/min	440/1450	0 - 560 / 0 - 1900	0 - 560 / 0 - 1900	
Idle speed (1 st / 2 nd / 3 rd level)	1/min				0 - 1200 / 0 - 1800 / 0 - 2500
Voltage	V	10.8	18	18	18
Weight (with 2 Ah)	kg	1.1	1.6	1.7	1.4
Weight (with 4 Ah)	kg	1.3			
Weight (with 5 Ah)	kg		1.9	2	1.7



- Low dust and no smoke formation during cutting
- Perfect cutting edge, without delamination and fraying
- Precise work, clear view of the cut line
- Cuts all common fiber composite materials, even aramid



- Repeated cleaning of support slats possible
- Suitable for various materials, including stainless steel
- Simultaneous cleaning on flatbed laser machines with pallet changer
- Can be operated by one person



Electric



Technical data						
Fiber composite nibbler TruTool	FCN 250					
Max. material thickness CFRP / GFRP / AFRP	mm	2.5				
Working speed up to	m / min	1.9				
Start hole diameter	mm	17				
Smallest radius	mm	4.3				
Rated input power	W	550				
Weight without cable	kg	1.8				

* CFRP = carbon-fiber-reinforced plastic / GFRP = glass-fiber-reinforced plastic / AFRP = aramid-fiber-reinforced plastic

Technical data					
Slat cleaner TruTool		TSC 100			
Support slat thickness	mm	2 - 3.9			
Max. slag thickness	mm	25			
Min. spacing between support slags	mm	33.5			
Working speed	m/min	4 - 8			
Rated input power	W	1400			
Weight without cable	kg	18.4			

Product overview

PROCEDURE	PRODUCTS ACCOR	DING GROUPS			
Cutting	C Slitting shears			S Shears	
	C			S	
	TruTool C 160	TruTool C 160 battery 10.8 V	TruTool C 160 with chip clipper	TruTool S 160	TruTool S 160 battery 10.8 V
	St ward	Tor Lins	Con Trail		
	TruTool C 160 with chip clipper battery 10.8 V	TruTool C 250 with chip clipper	TruTool C 250 with chip clipper battery 18 V	TruTool S 250	TruTool S 250 battery 18 V
	the Tay				
	TruTool C 200 battery 18 V			TruTool S 350	TruTool S 450
Fastening	F Seam lockers				
	F				
	TruTool F 300	TruTool F 300 with 1400 W motor	TruTool F 300 battery 18 V	TruTool F 301	TruTool F 301 battery 18 V
Bevelling	TKA Deburrers		TKF Bevellers		
	TKA		TKF		
	TruTool TKA 500		TruTool TKF 700	TruTool TKF 1100/1101	TruTool TKF 1500
Drilling & screwing / Special machines	DD Drill driver		HD Hammer drill	ID Impact driver	
	DD		HD	ID	
	TruTool DD 1010 battery 10.8 V	TruTool DD 1813 battery 18 V	TruTool HD 1813 battery 18 V	TruTool ID 1861 battery 18 V	

Product overview

PRODUCTS ACCORDING GROUPS

N Nibblers			PN Profile nibblers		TPC Panel cutter
N	P		PN		TPC
TruTool N 160	TruTool N 160 battery 18 V	TruTool N 200	TruTool PN 200	TruTool PN 200 battery 18 V	TruTool TPC 165
TruTool N 200	TruTool N 350	TruTool N 500	TruTool PN 201	TruTool PN 201 battery 18 V	
TruTool N 700	TruTool N 1000				
F Seam locker			TF Power fastener		
F			TF		
TruTool F 140 for fan blower	TruTool F 125		TruTool TF 350	TruTool TF 350 battery 18 V	
TKF Bevellers					
TKF					
TruTool TKF 1500 with 2 speed					
FCN Fiber composite nibbler	TSC Slat cleaner				
FCN	TSC				
TruTool FCN 250	TruTool TSC 100				

Garantie Warranty Garantia

5-year warranty

Extend the legal warranty of your machine to a 5-year warranty. Free of charge. Only condition: Register your device within four weeks starting on the date of purchase. The fastest and most comfortable way of registering and getting the 5-year warranty is to go online to www.trumpf.com.



Legend

You can find the symbols on the machine pages



Li-Ion Technologie Battery-powered machines with 10.8 V drive.





uo 18 - 12

Brushless motor Low-wear and tear motor for maximum longevity.



Quick & Easy Quick and easy tool change.

Several times rotatable



Several times rotatable The cutters can be turned twice and ensure a long service life.



The cutters can be turned 4 times and ensure a long service life.



life.

Turnable and regrindable several times

Turnable and regrindable several times

Cutting tools up to 4-fold turnable and regrindable; for long service life.

Cutting tools up to 2-fold turnable and regrindable; for long service



Low-vibration

Minimal vibration values and highest user friendliness.



Light-weight Low machine weight for low-fatigue work.

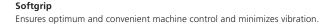
Integrated lubrication For a constant cutting quality and long tool service life.



Safe working due to fast tool stop.



Quick-acting brake





Speed governor

Adjustable speed for material-specific working and perfect results (only for 110 V machines).





Ergonomic work through smooth starting.



Overload protection

Protects the motor from over-heating.

Restart protection

Prevents unwanted starting after power interruptions.



Optimum protection

Avoidance of hazardous dust.

Our drive: Passion

Whether production and manufacturing technology, laser technology or material processing: We develop highly innovative products and services that are industrial quality and proven absolutely reliable. We give it our all to achieve competitive advantages for you: Know-how and experience.






Visit us on YouTube: www.youtube.com/ TRUMPFtube













Lasers for manufacturing technology

Whether macro, micro, or nano: We have the right lasers and the right technology that are innovative and at the same time cost-efficient for every production application. Beyond the technology, we provide you with system solutions, application knowledge, customized consulting and technical assistence.

Power supplies for high tech processes

From semiconductor manufacturing to solar cell production: With our high- and medium-frequency generators, you not only get power for induction heating, but you also get plasma and laser excitation with a defined form of frequency and power – that is highly reliable and repeatable.

Machine tools for flexible sheet metal- and tube-processing

Laser cutting, punching, bending, laser welding: For all processes in flexible sheet metal production, we offer you customized machines and automation solutions, including consulting, software, and services – so you can reliably produce your products in high quality.

Power tools for metal processing

Cutting, fastening, bevelling: Our power tools offer the most innovative technology and the highest quality. Original accessories and a free 5-year warranty provide extra security. Whether on construction sites or in job shops: High-quality and long-lasting machines are our quality promise.

Industry 4.0

In the world of TruConnect, you and machine are connected through information. It covers all steps in the manufacturing process – from quote to the shipment of parts.





Cordless tool



TruTool DD 1010 battery 10.8 V



TruTool HD 1813 battery 18 V





4

Stop



TruTool DD 1813 battery 18 V

TruTool ID 1861 battery 18 V

Technical data Drill driver / Hammer drill / Impact driver DD 1010 DD 1813 HD 1813 ID 1861 TruTool Li-lon Li-lon Li-lon Li-Ion battery 10.8 V battery 18 V battery 18 V battery 18 V Gears 2 2 2 Chuck hexagon socket 1/4" Quick-action drill chuck 10 13 13 mm Max. drill performance Ø steel 13 13 8 mm Max. drill performance Ø wood mm 20 32 32 Max. drill performance Ø masonry 13 mm Max. screw-Ø M 18 mm Torque settings 17 + drilling 15 + drilling 21 + drilling +3 screwing Max. torque (soft / hard) 15/30 25/56.5 25 / 56.5 Nm Torque (1st / 2nd / 3rd level) 50/90/155 Nm Idle speed (1st / 2nd gear) 1/min 440/1450 0 - 560 / 0 - 1900 0 - 560 / 0 - 1900 Idle speed 0 - 1200 / 0 - 1800 / 1/min (1st / 2nd / 3rd level) 0 - 2500 Voltage V 10.8 18 18 18 1.7 Weight (with 2 Ah) kg 1.1 1.6 1.4 Weight (with 4 Ah) kg 1.3 Weight (with 5 Ah) 1.9 2 1.7 kg



- Low dust and no smoke formation during cutting
- Perfect cutting edge, without delamination and fraying
- Precise work, clear view of the cut line
- Cuts all common fiber composite materials, even aramid



- Repeated cleaning of support slats possible
- Suitable for various materials, including stainless steel
- Simultaneous cleaning on flatbed laser machines with pallet changer
- Can be operated by one person



Electric



Technical data						
Fiber composite nibbler TruTool	FCN 250					
Max. material thickness CFRP / GFRP / AFRP	mm	2.5				
Working speed up to	m / min	1.9				
Start hole diameter	mm	17				
Smallest radius	mm	4.3				
Rated input power	W	550				
Weight without cable	kg	1.8				

* CFRP = carbon-fiber-reinforced plastic / GFRP = glass-fiber-reinforced plastic / AFRP = aramid-fiber-reinforced plastic

Technical data						
Slat cleaner TruTool		TSC 100				
Support slat thickness	mm	2 - 3.9				
Max. slag thickness	mm	25				
Min. spacing between support slags	mm	33.5				
Working speed	m/min	4 - 8				
Rated input power	W	1400				
Weight without cable	kg	18.4				

TRUMPF is certified according to ISO 9001 (further informations see: www.trumpf.com/s/quality)

TRUMPF

TRUMPF Inc. Farmington Industrial Park · Farmington, CT 06032 · Phone 800-660-6126 E-Mail powertools@us.trumpf.com · Homepage www.trumpf.com